Balfour Beatty



Analysts Visit to US

29-31 October 2007



Balfour Beatty

lan Tyler

Presentation to UK Analysts October 30, 2007

Balfour Beatty growth 2006 and beyond

• 2-3 years

- Already in order book / current mix

Medium-term

- New infrastructure investment markets
- Knowledge-based businesses
- UK regional business expansion

Longer-term

- Expansion of non-UK domestic businesses

Balfour Beatty Group

UK model

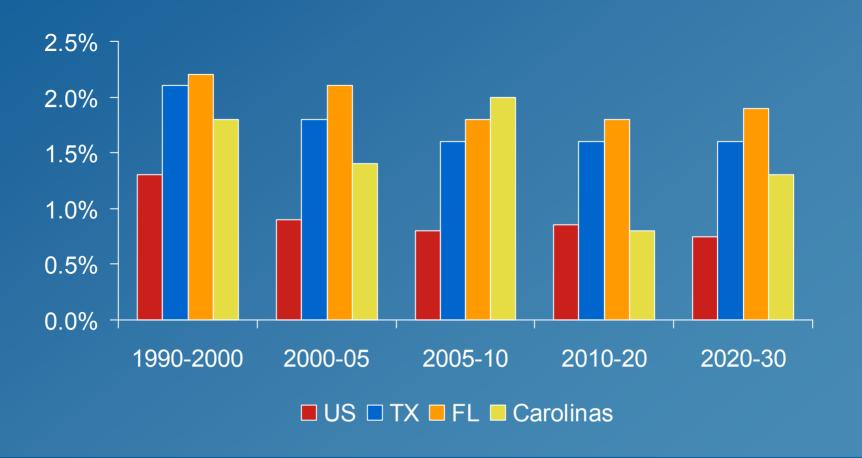
- Increasing integration of our key capabilities in support of long-term customer alliances
 - Design
 - Planning
 - Financing
 - Project and programme management
 - Construction
 - Services and systems
 - Whole-life management

US strategy

- US business presence to be developed in line with the UK model with strong capabilities in programme management, project delivery and capital investment, focusing on specific markets and states
- Balfour Beatty's sustainable long-term growth ambitions require a major domestic US contracting and investment presence
- US business and its component parts must satisfy a range of key criteria

Population growth – select states vs US

Annual growth



Key criteria for US business presence

- High-quality, long-term, sustainable earnings
- Market presence in businesses at core of Balfour Beatty's existing competence range
- Market leadership
- Complementary, mutually-supportive component businesses
- Experienced, successful, proven management team with a good track record
- Clear focus on delivery, professional risk management and customer service as a key differentiator

Balfour BeattyConstruction



Balfour Beatty

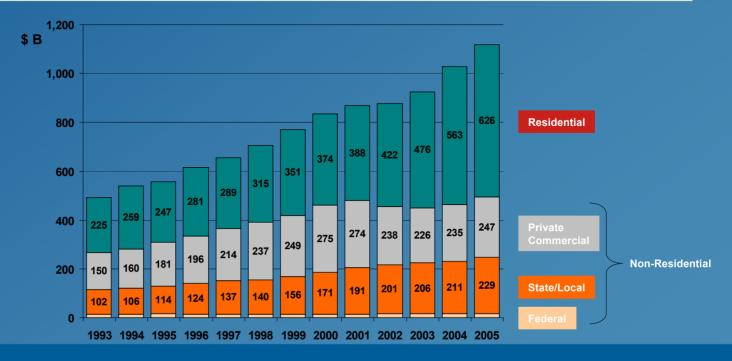
Balfour Beatty

North American Operations

Andy Rose

U.S. Construction Spend Surged in Recent Years, Driven by the Residential Sector; Public Spending Picked up in 2005/6

- Total annual construction spending is in excess of \$ 1.25 Trillion (about 8% of GDP)
- Non-residential construction value is about \$500 Billion per year
- Public funding accounts for half of the non-residential sector, growing at approximately 4-6% annually
- Private commercial markets have contracted from their 2000 peak, but most are expected to grow at 5-10% (2005-2010)



Balfour Beatty

NORTH AMERICAN OPERATIONS

HEERY INTERNATIONAL, INC

BALFOUR BEATTY RAIL, INC

BALFOUR BEATTY INFRASTRUCTURE, INC

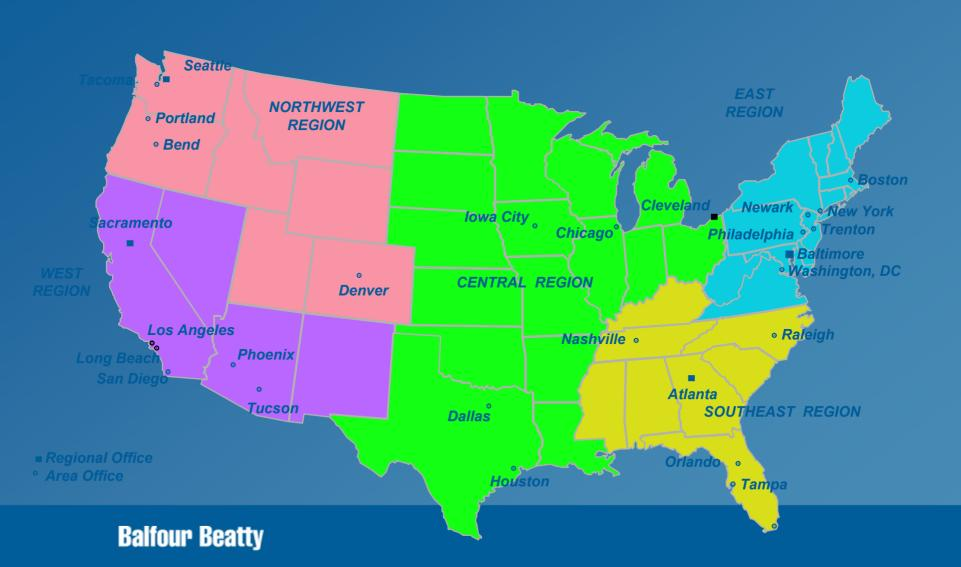
BALFOUR BEATTY CAPITAL, INC

BALFOUR BEATTY CONSTRUCTION GROUP, INC

HERY

Jim Moynihan, CEO

HEERY INTERNATIONAL REGIONAL AND AREA OFFICES



Heery - Markets and Services

Markets

- Airports
- Corporate/Industrial
- Education
- Government
- Healthcare
- Justice
- Secure Facilities
- Sports


Services

- Planning
- Architecture
- Engineering
- Interior Design
- Project Management
- Construction Management (CM)
- CM at risk (CMAR)
- Healthcare Medical Equipment
- Education Strategic Thinking
 - Stratus

Heery - Recent Acquisitions

- October 2004 HLM Design
 - Orland, Philadelphia, Iowa City, Denver
 - Architecture, Engineering and Interior Design
 - Principally Healthcare and Justice
 - 110 employees
- February 2005 JCM
 - Los Angeles, California
 - Project Management
 - Subsidiary FPM (Facilities Planning & Management)
 - 100 employees
- March 2006 Charter Builders
 - Dallas, Texas
 - CMAR
 - Principally K-12 schools
 - 115 employees
- May 2007 Sequeira & Gavarette
 - Miami, Florida
 - Architecture and Project Management
 - 50 employees

Medical Center of the Rockies



Ventura Community College



Oak Ridge National Laboratories



FDA Complex



VA - Pensacola



Georgia Aquarium



FBOP Berlin Federal Prison (\$238m D&B)



Heery Performance

- Safety Accident Frequency Rate of zero for each of the last 5 years
- Financial Consistently profitable for last 15 years and accelerating growth since 2004
- Reputation Highly regarded by its customers and employees
- People Aims to recruit the best and invests in training and development

Heery – The Future

- 5-10%pa Market Growth to 2010 driven by
- Revenues rising from \$500m (2007) to \$650m (2009) not allowing for further acquisitions.
- Profitability in the 3% to 4% range
- Synergistic working with Balfour Beatty Construction US
- 2 further acquisitions under active consideration
- Jim Moynihan hands over day-to-day leadership to Bill Heitz, a 20yr+ man, at the end of 2007.

Balfour Beatty Rail, Inc.

Paul Copeland, CEO

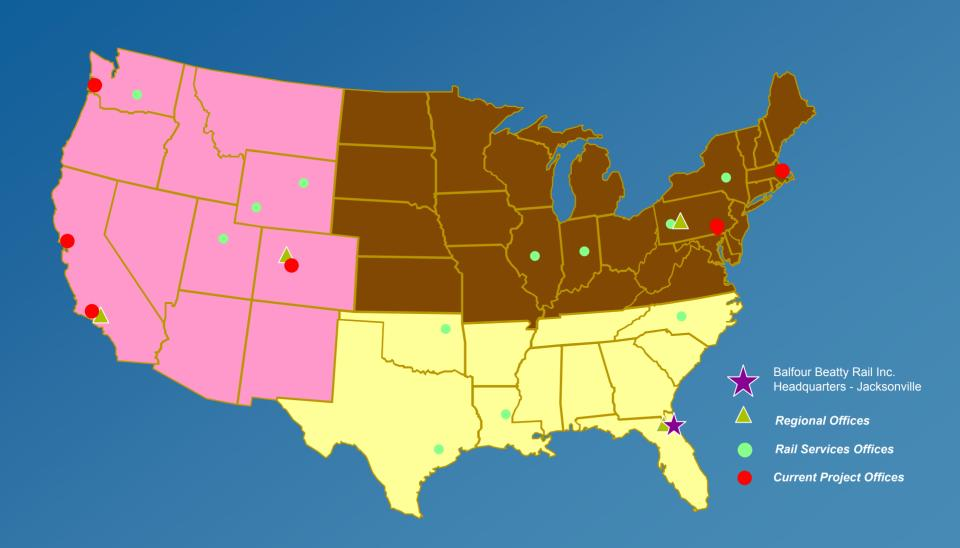
Balfour Beatty

- -Transit Projects
- -Regional-line Railroads
- -Short-line Railroads
- -Class 1 Railroads
- -Industrial Facilities
- -Ports





Balfour Beatty



BBRI - 2000 to Present

- Formation (2000 2002)
- Evolution (2003 2005)
- Stabilisation (2006 2007)
- Rebirth (2007 Future)

BBRI – Formed from acquisitions

- April 2000 Marta Track Constructors
 - Pittsburgh, Pennsylvania
 - Track projects
- April 2000 Metroplex Corporation
 - Pittsburgh, Pennsylvania
 - Track projects
- February 2001 ABC NACO (Rail Systems Division)
 - Jacksonville, Florida
 - Signalling, Control and Communications
- March 2002 Knox Kershaw (Track Maintenance Division)
 - Montgomery, Alabama
 - Class 1 Railroads
 - Ballast Regulators, Ballast Cleaners, Vegetation

BBRI – A Shaky Start (2000 – 2002)

- A number of contracts won by the target businesses pre-acquisition played out badly
- Management did not perform up to expectations
- SEPTA Resignalling of 8 miles of the Broad Street Subway in Philadelphia – a very difficult contract – now behind us


BBRI – Evolution (2003 – 2005)

- Management work to form a viable, cohesive rail enterprise
- Organic development -
 - Addition of electrification to product line
 - Addition of Rail Services business (small local projects and maintenance service)
- Decline of capabilities in -
 - Track
 - Signalling
 - Engineering


BBRI – Stabilisation (2006 – 2007)

- Insertion of new CEO, Paul Copeland
- 2006/7 Strategy Work
- Physically completed and financially closed out bad jobs all now behind us!
- Changed other management and repopulated organisation
- Established SOPs for bidding and implementation
- Improved management of equipment fleet
- Improved professionalism and safety culture (Current AFR 0.18 and falling)
- Aim to break-even in 2007


SEPTA



BBRI Greenbush Line Corridor



Los Angeles Goldline




Market Looking Forward

- Demand growth
 - capacity
 - maintenance
 - mass transit and commuter rail
- Customers requiring higher quality service
- Shortage of suppliers

BBRI - Future

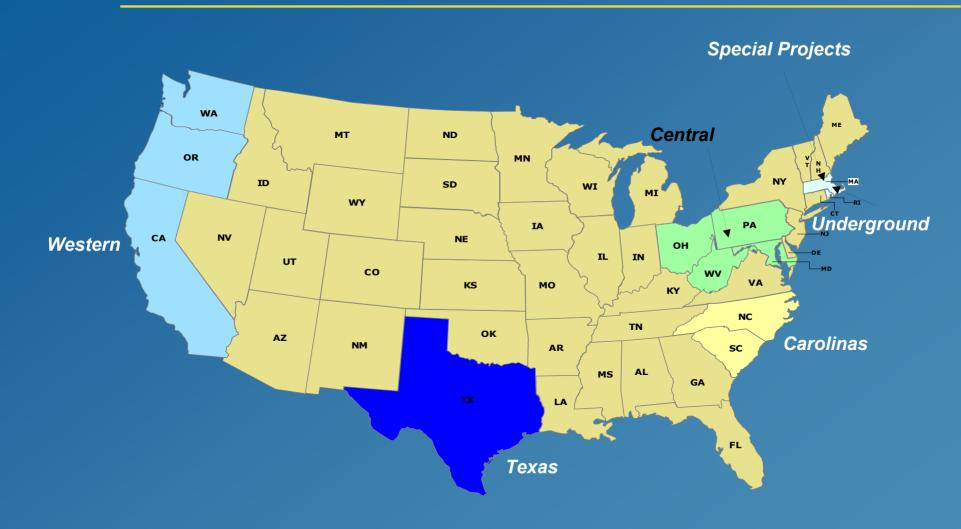
- Careful risk management
- Transit a number of big schemes in West part of US
- Invest in profitable Regional Services offices and exit the non-profitable
- Class 1 Better penetration of these markets
- Revenues rising modestly from \$180m (2007) to \$220m (2009)
- Margin target of 4%+

Balfour Beatty Infrastructure, Inc.



Jim Moynihan, CEO

BBII Current Footprint



Recent Past Performance


- The Good
 - Western
 - Water
 - Highways
 - Seismic retrofit
 - Texas
 - Highways
 - Carolinas
 - Water
 - Highways
 - Small Bridges
 - Underground
 - Special Projects
 - Possibly out of footprint but in JV with local partners

- The not-so-good
 - Legacy solo expeditionary projects nearly closed out
 - Bridgeport (Ct)
 - Sikorsky (Ct)
 - SC170 (SC)
 - Fuller Warren (FI)
 - Croatan Sound (NC)
 - Central Division created from
 - Expeditionary projects in Pennsylvania
 - August 2001 Acquisition of NECC

BBII Legacy Projects



BBII Western Division









Balfour Beatty

BBII Carolinas Division






BBII Texas Highways Division



BBII Underground



BBII Special Projects



BBII Lessons Learned

- Appropriate controls and risk management from BBII centre
- Careful selection of Division management
 empowered to act with considerable autonomy
- There are at least as many markets as there are States and they are all different
- To be successful you have to be local
 - Staff part of the community and role players in community activities
 - Ongoing relationships with local suppliers and subcontractors
 - Ongoing relationships with key customers

BBII The Future

- Markets for infrastructure are buoyant driven by
- Revenues modestly rising from \$500m (2007) to \$600m (2009) in existing footprint.
- Profitability rising to 3%
- Explore possibility of carefully managed market entries in Florida and Georgia
- Special Projects thorough examination of any outof-footprint opportunities with good quality local partners

North American Operations

- Next-stage Strategies in
 - Building
 - Infrastructure
 - Highway
 - Rail
 - Water
- Examination of markets for
 - Power transmission and distribution
 - Facilities Management
- Capitalise on synergies between Heery and BB Construction
- Organisation and People

Balfour Beatty

Balfour Beatty Capital

Anthony Rabin

Balfour Beatty













BBC.US - Business Overview

UK Analysts Visit – Orlando, Florida October 30, 2007

Balfour BeattyConstruction













Presentation Overview

1 Key Features of the Business

Differentiation Strategy

3 Financials

4 Future Outlook













Presentation Overview

Key Features of the Business

- Business Model
- Regional Overview
 - Value from the Corporate Center
 - Market Sectors



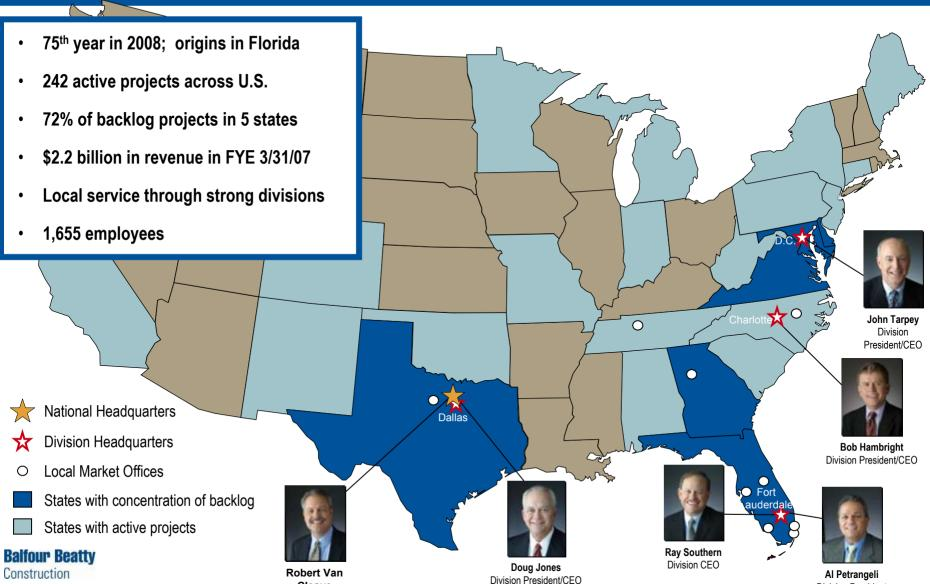




Division President

National Presence, Local Footprint

Cleave















Our Creed





- Aligned principles / decentralized decisions
- Collective strengths (brand, transactions, systems ...)
- Custom projects / consistent processes
- Consistent and selective market, customer, and project choices













Business Proposition

- Over 80% of projects with repeat clients
- Focus on negotiated, qualifications-driven selection
- Value-added through preconstruction, value analysis, budgeting, and program management services
- Average project duration is 29 months; successful teams and relationships are critical to business and strategy
- Primary focus on projects over \$10 million within geographic footprint















Two-step Procurement Process

Preconstruction Services		Construction Services	
Design Phase	Bid Management	Construction	Post-Construction
Budget/Estimate/GMP Development Schedule/Phasing Plans Value Engineering Mechanical/Electrical Analysis/Reviews Constructability Analysis of Design Redi-check of Reviews	Bid Package Development Subcontractor Solicitation Pre-Bid Conferences Bid Evaluation Post-Bid Interview Contract Award Safety Review Minority/HUB Program	 Construction Management Reporting Process Schedule Control Quality Control Site Management Renovation/Phasing Safety Building Systems Commissioning 	Move-in Scheduling Project Closeout/Warranty* (*construction specification) As-Builts In-Service Training Videos "Pre-warranty expiration" walkthrough

Relationships begin; expertise offered; and expectations established and aligned before construction begins.

Relationships continue; MAP process affirms expectations; and project teams "live the brand" in their everyday actions.





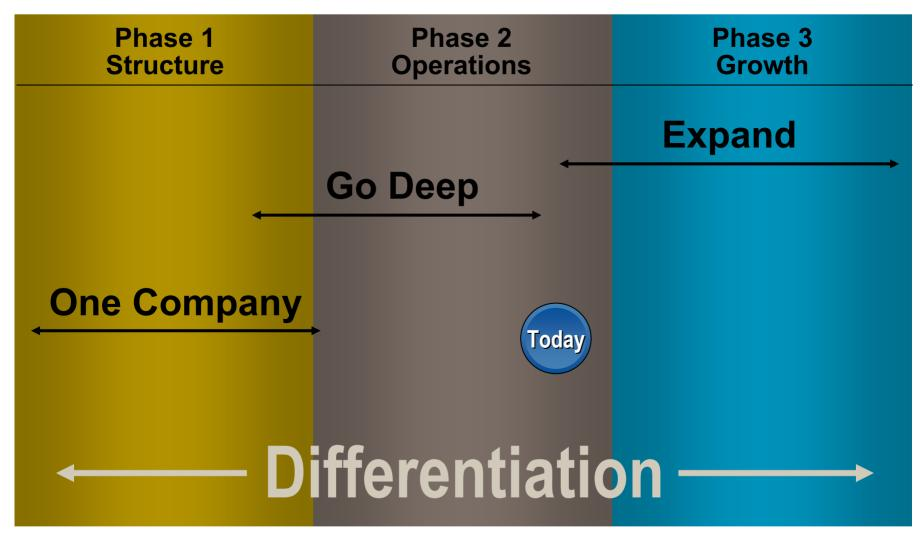








Our Roadmap















Operating Philosophy

We act as a local business while capitalizing on our collective strengths and common philosophies.

Key Philosophies

- Local business/local decisions
- Aligned on core business beliefs
- Differentiate through service and talent
- Disciplined choices through common tools
- · Leverage our scale



Decision Authority ✓

Decision Area	Corporate	Division
Brand Management	/	
Geographic Expansion	1	
Risk Programs	✓	
Technology Choices	√	
Employee Policies	√	
Employment Decisions		V
Market Selection		✓
Project Pursuit		✓
Contracting		✓
Project Execution		/















Regional Overview

FLORIDA DIVISION



Ray Southern Div. CFO

- Joined in 1973
- · 34 years in industry

Origin: Began as Rooney in 1933

Acquired by Centex in 1978

Model: Main location, plus 5 satellites

100% value-based procurement

5 year avg: \$473 million Revenue:

of Active Projects: 58

Average Contract Value: \$31.3 million

Current Portfolio: Primary focus on Education, Hospitality,

Government, and Correctional



Al Petrangeli Div. President

- Joined in 1983
- · 24 years in industry













Regional Overview

SOUTHEAST DIVISION



Bob Hambright Div. President and CFO

- Joined in 2001
- · 36 years in industry

Origin: Began as new Centex office in 2001

Model: Main location, plus 2 satellites

50% military housing + 50% commercial

Revenue: 5 year avg: \$347 million

of Active Projects: 77

Average Contract Value: \$25.3 million

Current Portfolio: Primary focus on Education, Office, Retail,

Hospitality, and Military Housing













Regional Overview

WASHINGTON DIVISION



John Tarpey Div. President and CFO

- Joined in 1978
- · 29 years in industry

Origin: Began as Simpson in 1935 Acquired by Centex in 1982

Model: Single location with primarily qualifications driven, some price-based procurement. Balance between Public (Federal) and Private sectors.

Revenue: 5 year avg: \$305 million

of Active Projects: 24

Average Contract Value: \$66 million

Current Portfolio: Balance of private and public work; heavy

focus on Government (BRAC), Office, and

public-private partnerships















DFW DIVISION



Doug Jones Div. President and CEO

- Joined in 1981
- 30 years in industry

Origin: Began as Bateson in 1936 Acquired by Centex in 1966

Merged Dallas & Nashville in 2005

Model: Main location, plus 2 satellites

Some value only, some fee-based procurement Two Healthcare related consulting businesses

Revenue: 5 year avg: \$581 million

of Active Projects: 54

Average Contract Value: \$26.3 million

Current Portfolio: Primarily Hospitality, Office, Mixed Use,

Condominiums, Indian Gaming, and Healthcare













Division Overview – DFW

Highlights









State of the Business

- · Merger of two divisions behind us
- Marketplace continues to be ambitious and active
- Won \$250 million in new work in the past 30 days
- Tarrant County, Fort Worth presence is growing
- Healthcare master-planning and program management offer significant opportunities













Shared Services

Function

Capabilities

Leader

Strategic Planning

- Company level strategy development and Division level market penetration planning support
- Architecture and support of client satisfaction processes



John Parolisi - SVP Strategy

- Joined in 2005
- 15 years of strategy experience

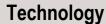
Risk **Management**

- Design and development of risk transfer programs
- Strategic development of risk valuation systems
- Daily support planning for project specific risk transfer programs



Fd Littleton - VP Risk

- Joined in 2006
- 21 years of industry experience



- Strategic planning and design for Technology needs
- Technology service group which provides front-line support company-wide



Kasey Bevans - CIO

- Joined in 2001
- 15 years of technology experience



- Centralized processing functions delivered with high consistency in a cost effective manner
- Value added financial analysis and reporting



Mark Crouser - VP Finance

- Joined in 1993
- 18 years of industry experience















Other Corporate Leaders



Glenn Burns - SVP. General Counsel

- Joined in 1999
- 33 years of legal experience



David Preston - VP. Human Resources

- Joined in 1977
- 30 years of industry experience



Todd Moffatt - VP, Financial Services

- Joined in 1998
- 24 years of financial services experience



Mark Layman - SVP, Chief Financial Officer

- Joined in 1989
- 18 years of industry experience



Connie Oliver - VP, Corp. Communications

- Joined in 1996
- 18 years of industry experience



Robert Van Cleave - Chairman and CEO

- Joined in 1996
- 26 years of industry experience











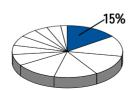


Multi-Unit Residential




2 Midtown and 4 Midtown

Miami, Florida \$206 million

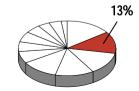


Healthcare



UTSW, Ambulatory Surgery Center

Dallas, Texas \$50 million

















Military Housing

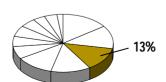
Education





Eustis, Virginia

Average contract value = \$161 million





UTD, Natural Sciences Engineering and Research Building

Richardson, Texas \$62 million















BBC.US – Business Overview

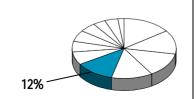
Corporate Office







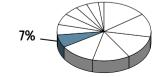
Plantation, Florida \$61 million





Pointe West Villas

Galveston, Texas \$60 million















BBC.US - Business Overview

Corrections





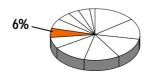


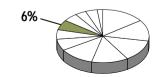
Tabor City, North Carolina
Projects to date = \$460 million



Blakeney Park

Charlotte, North Carolina \$13 million

















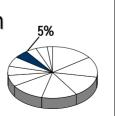
Transportation

Special Projects





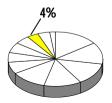
Chantilly, Virginia Projects to date = \$288 million





Air Force Memorial

Arlington, Virginia \$28 million

















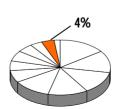
Government


Hospitality



FDA Central Complex

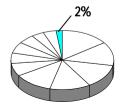
Silver Spring, Maryland Projects to date = \$220 million





Disney's Animal Kingdom

Orlando, Florida \$160 million in new work















Presentation Overview

Differentiation Strategy

- Brand Management
- Experience Research

- MAP
- Employee Engagement
- Industry Recognition
- Community Involvement











Differentiation - What it means to us?

- Among Top Tier Builders
 - Cannot differentiate by superior technical performance
 - Sub-excellent performance will, however, damage you
 - > Top performance keeps you "even"

- · Opportunity to Differentiate
 - > The client's experience / not just price, schedule, or quality
 - Moved from contractor to service provider mindset
 - Benchmark customer satisfaction and employee engagement against "best of class" service businesses; not just contractors

OUR CHALLENGE

Duration / \$\$ / Customization

Short/Low

Ex: Restaurant



Long/High Ex: Commercial Construction











BBC.US – Business Overview

Brand - What Is It and How Do We Get One?

From: Brand Customer Service: The New Competitive Edge

BRAND

The way the public thinks and feels about what a company stands for

The core emotion at the heart of a strong brand is TRUST, which is formed as a result of how a company acts over time

HUMAN BEHAVIOR is the primary means through which a brand is defined in a services

business

consistency is critical in delivering on a brand, but the delivery must also be tailored to customer needs

The pledge that the company makes with regards to its brand experience

BRAND PROMISE

BOTTOM LINE:

Brand behavior and reinforcement is especially critical at the front line.















The Question – How to Go From Intent to Reality?

Goal

Provide clients with the best construction experience they have ever had – every time

Challenge

How to do this in such a way that we don't stifle front line flexibility and ownership

Approach of Best in Class Service Providers

<u>Understand</u> the ideal customer experience – from the customer perspective

<u>Define</u> your Brand Promise with the ideal customer experience in mind Support front-line employees in knowing the Brand Promise and their role in delivering on it

Focus the efforts of the company against supporting the Brand Promise









Predictability

Certainty

Respect





Brand Promise Integration

How to walk the talk...

OUR PROMISE



PROJECT TEAMS

Empower and trust individuals project teams Communicate bonestly and openly at all times

Give project teams a voice in decisions that affect them Provide an environment conducive to building and fostering high performing teams

Offer frequent and sincere recognition and reward for individual and team achievements Promote a sense of connection with the rest of the compan Create opportunities for employee growth and development

to our CLIENTS

me anticipate the

Deliver accuracy, predictability and certainty throughases of preconstruction and construction

Promote a fully collaborative approach among all key

Demonstrate initiative and leadership by taking ownership of the whole project team's interests and concerns not just

Affinity Achievement Autonomy



We are passionate about providing clients with the best

construction experience they have ever had - every time.

Commit at all times to fostering an environment of safety, cleanliness, and well-being for everyone onsite.

Treat contracting partners as professional equals and technical

Develop and maintain trust-based relationships which encourage open communications, transparent processes, and fair decisions at all

Provide strong and effective onsite leadership

Work in a way that advances and

Provide accurate data and reliable relevant information

Bring issues to your attention it timely manner

Solicit your input in decisions that affect you

I want you to treat me as a partner"

It's time to expect more.

Construction

Technical Support Collaboration

Balfour Beatty Construction

...to our CONTRACTORS

protects your business interests, as

Balfour Beatty





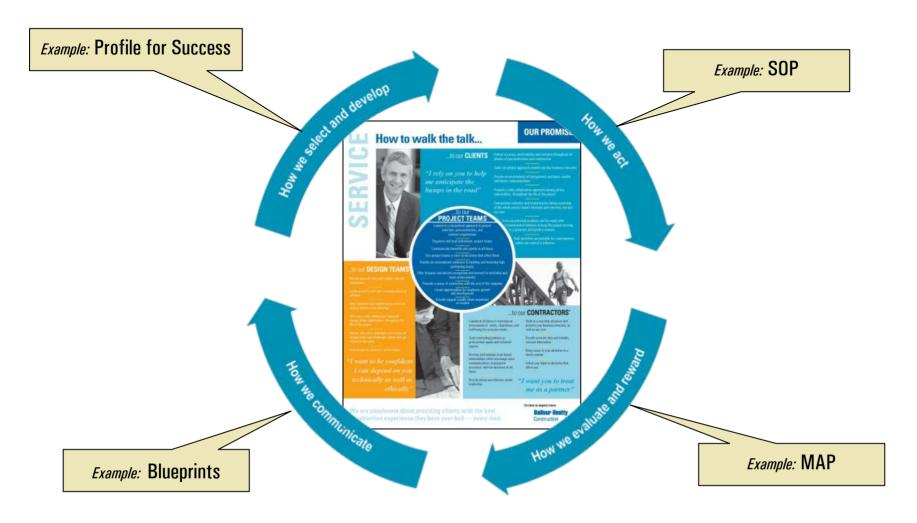






BBC.US – Business Overview

Enabling the Brand Promise – "How we select and develop"









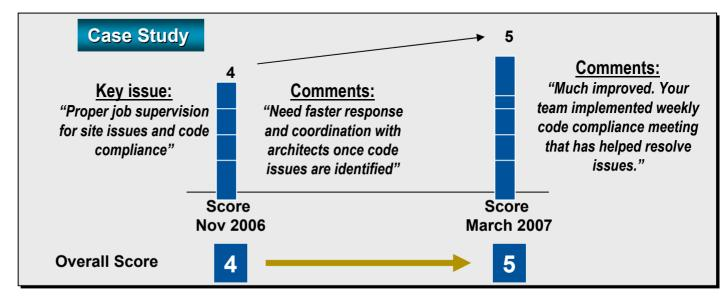








What our clients say about us?





"I serve as the collection point for feedback for the MAP and these (high) scores reflect the groups' opinions. We are all very pleased with the effort. We are working with you now to get a GMP for some additional work here. It's a reflection of how we feel about our relationship. We think (BBC) does a great job and shows willingness to work under tough circumstances."













What our employees say about us?

Company-wide employee engagement scores reflect a strong and positive culture.



6 point survey scale:

- 1 = Completely Disagree
- 2 = Moderately Disagree
- 3 = Slightly Disagree
- 4 = Slightly Agree
- 5 = Moderately Agree
- 6 = Completely Agree

An amazing accomplishment, given the change we have experienced.

















What the industry says about us?



South Florida RIISINFSS .IN







- Named as one of the "Best Places to Work" by the Washington Business Journal and the South Florida Business Journal
- Recipient of 14 *National Eagle Awards* for Excellence in Construction since 1998
- Named Corporation of the Year in 2007 by the United Minority Contractors of North Carolina
- Honored with more than 40 Excellence in Construction awards since 2000 from regional chapters of the Associated Builder and Contractors throughout the U.S
- In 2004, named "Corporation of the Year" by the Fort Worth Metropolitan **Black Chamber of Commerce**
- Received the AGC Safety Star Award, the ABC Safety Excellence Award and the National Platinum S.T.E.P. Award













C US - Business Overview

Making a difference in our community

Balfour Beatty Spirit!

Maintaining our unique culture through community support and employee engagement

- March of Dimes WalkAmerica
- United Way
- Children's Medical Center
- Hearts & Hammers
- Ronald McDonald House
- Center for Multicultural Human Services
- Give Kids the World
- Richardson Regional Cancer Center















Presentation Overview

Financials

• Revenue Growth

- Margin Performance
- Backlog (Order Book)
- Cash Management



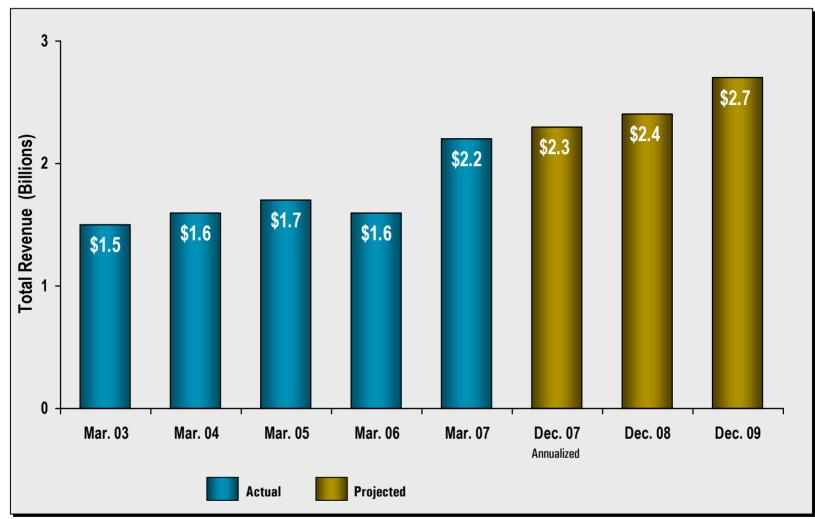
























Results – Higher Margins

Key Success Factor	Indicator Metric	Balfour Beatty Construction (formerly Centex Construction) FYE 3/31/07		
Scale	• Revenue	\$2.2 B		
	Backlog	\$2.6 B		
Profitability	Operating Income	\$46 M		
	Operating Margin	2.1%		





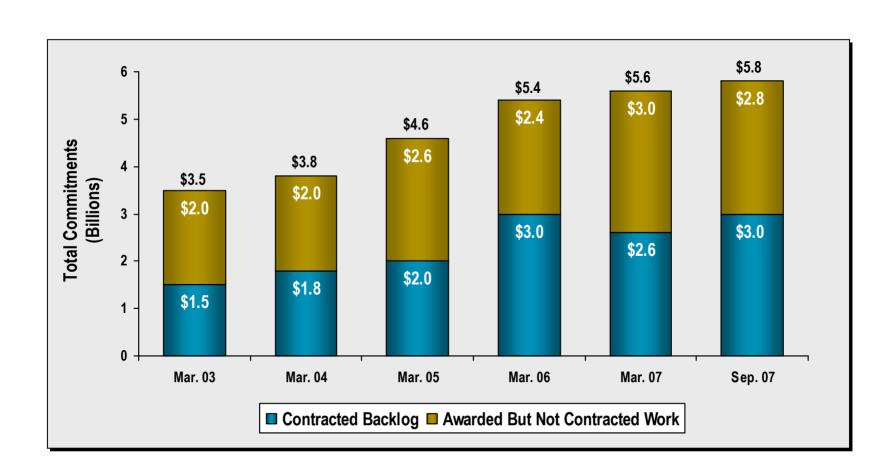








Backlog – Record Levels









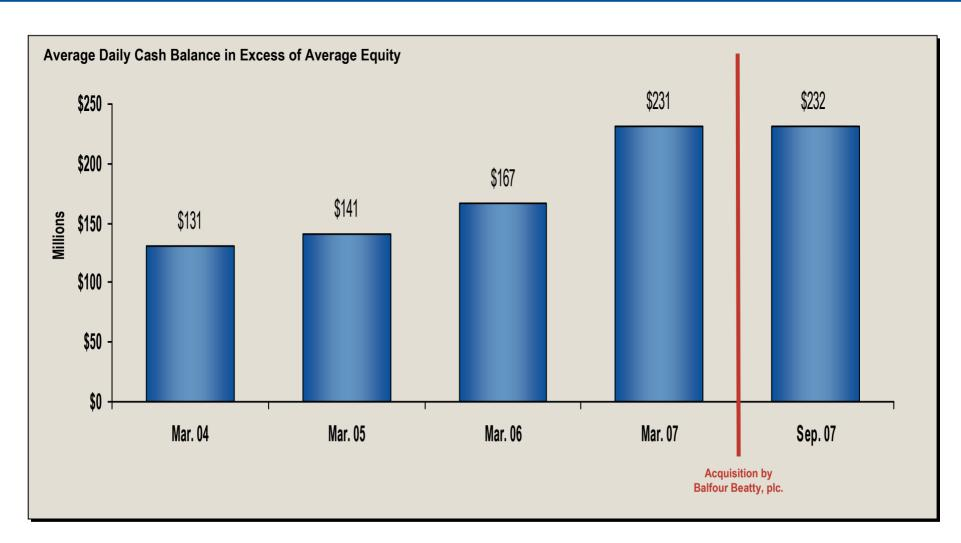








Cash Management















Presentation Overview

Future Outlook

- Earnings Stability
- Sustainability of Profit
- Geographic Expansion
- Key Drivers Moving Forward



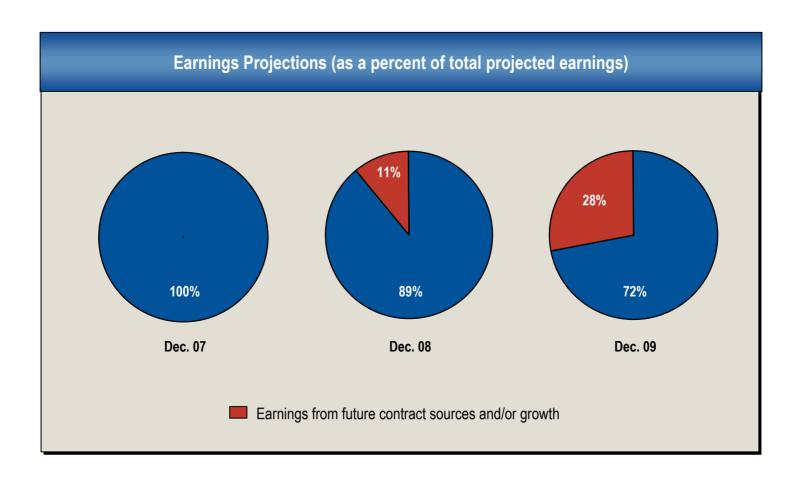
























Sustainability of Profit

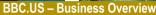
	Volume Sustainability		Market Sustainability		
Core Markets	Commitments			Market Size*	
	5 Yr. Avg.	Current (9/30/07)	Margin Outlook	FY07	Projected FY07- FY09 Average
Florida	\$1,327M	\$1,341M	Stable, with slight pressure	\$6.2B	\$6.8B
Washington DC Metro	\$504M	\$1,388M	Stable, with slight improvement	\$6.7B	\$7.4B
Dallas/Fort Worth	\$1,273M	\$909M	Stable, with slight pressure	\$2.1B	\$2.2B
Southeast	\$426M	\$896M	Stable, with slight improvement	\$2.8B	\$3.0B
Military Housing	\$998M	\$1,293M	Margin pressure on future projects		











Geographic Expansion

	Тор 20 Markets*	Commercial Construction Volume (2005-2010) \$ thousands in addressable Markets**	Population Growth (2004-2010) Number of People
1.	New York-Northern New Jersey-Long Island	\$39,447,554	359,043
2.	Los Angeles-Long Beach-Santa Ana	\$20,213,328	779,801
3.	Miami-Fort Lauderdale-Miami Beach	\$24,314,112	570,398
4.	Chicago-Naperville-Joliet	\$24,691,635	411,473
5.	Washington-Arlington-Alexandria	\$24,619,510	377,883
6.	Dallas-Fort Worth-Arlington	\$13,046,182	747,459
7.	Atlanta-Sandy Springs-Marietta	\$14,711,258	667,563
8.	Houston-Baytown-Sugar Land	\$11,130,761	624,273
9.	Las Vegas -Paradise	\$14,926,662	382,214
10.	Phoenix-Mesa-Scottsdale	\$9,245,259	602,753
11.	Riverside-San Bernardino-Ontario, CA	\$5,283,652	753,310
12.	Boston-Cambridge-Quincy	\$15,620,754	99,768
13.	San Francisco-Oakland-Fremont	\$13,672,687	182,890
14.	San Diego-Carlsbad-San Marcos	\$9,560,904	304,319
15.	Orlando	\$7,607,596	324,446
16.	Seattle-Tacoma-Bellevue	\$8,043,484	298,595
17.	Philadelphia-Camden-Wilmington	\$9,336,486	140,842
18.	Tampa-St. Petersburg-Clearwater	\$5,892,612	240,407
19.	Denver-Aurora	\$6,517,869	182,814
20.	Portland-Vancouver-Beaverton	\$6,112,849	196,524

\$283 Billion

31% **Outside Current Screens** 37% **High Potential for Entry**

Comments

- · Screened out due to:
 - Market structure/culture
 - Difficulty of market entry

Top Tier

Houston

- Los Angeles
- Riverside
- · Las Vegas
- · San Diego
- Seattle

- **Second Tier** Phoenix
- · San Francisco
- Denver Portland

- 6 of top 20 markets in current footprint
- · Each Division contains at least 1 top 20 market

Breakdown Of Top 20 Markets

In Current Footprint

32%

Percent of Commercial Construction Volume (2005-2010)

Balfour Beatty Construction

^{*}Rankings based on combination of construction volume and population growth

^{**}Includes only target building types and projects greater than \$10 million














Key Priorities for the Business – Moving Forward

Growth Priorities

- Geographic expansion (6 of the 20 top cities)
- PPP / PFI / PPEA
- BRAC program (Non-Military Housing)
- Leveraging Balfour Beatty resume
- > Synergies with Balfour Beatty companies















It's time to expect more.

Balfour BeattyConstruction